COMMERICAL PACK



Available in: 5 grams, 10 grams, 25 grams

MUSTARD FLORIDA BROADLEAF

This vegetable seed produces a large plant with oval leaves rich in vitamins and minerals with a pungent Mustard flavour. High vitamin content. strong taste. Excellent substitute for spinach.

Maturity (days): 40 - 50

Leaf type: Curied **Colour:** Dark green

Grow in full sunlight, plant seeds direct into beds and do not transplant. plant in frost free areas preferably during spring, summer and autumn.

Sow the seeds in a depth of not less and more than 10 cm. Press the soil firmly after planting to help the seeds set. water and keep your beds most and not wet. Plant in a spacing of 45cm between rows and 20cm apart.

Plants should mature in 40 to 50 days from the planting date.



Available in: 5 grams, 10 grams, 25 grams

RAPE ENGLISH GIANT

This vegetable seed produces a superb, highly productive, and easy-to-grow rape variety. A quick growing, broadleaved palatable plant which requires a rich soil

Foilage: Vigorous

Germination: 5 - 10 days


Maturity: 90 days **sowing depth:** 1 cm

Ideal conditions: Full sunlight all year round.

Grow in full sunlight, plant seeds direct into beds and do not transplant. plant in frost free areas preferably during spring, summer and autumn.

Sow the seeds in a depth of not less and more than 10 cm. Press the soil firmly after planting to help the seeds set. water and keep your beds most and not wet. Plant in a spacing of 45cm between rows and 20cm apart.

COMMERICAL PACK



Available in: 5 grams, 10 grams, 25 grams

CHINESE CHIHILLI

This vegetable seed produces a striking lime green plant with cylindrical head and a distinctive flavour.

Excellent as a cooked vegetable or salad. Sowing should be made 3 months before expected frost.

Germination: 7 - 10 days Maturity: 70 -75 days Sowing Depth: 1cm

Ideal comdtions: Full sun and semishade in summer and autumn

Grow in full sunlight, plant seeds direct into beds and do not transplant. plant in frost free areas preferably during spring, summer and autumn.

Sow the seeds in a depth of not less and more than 10 cm. Press the soil firmly after planting to help the seeds set. water and keep your beds most and not wet. Plant in a spacing of 45cm between rows and 20cm apart.

Plants should mature in 70 to 75 days from the planting date.



Available in: 5 grams, 10 grams, 25 grams

BIRD EYE CHILLI

This vegetable seed produces vigorous plants with short-slim, pungent fruit suitable for dtying.

Germination: 15 - 18 days Maturity: 75 - 80 days Sowing depth: 1cm Type: short-slim

Fruit colour: Dark green/red

fruit wall: thin

Ideal condtions: Full sun in spring and summer.

Grow in full sunlight, plant seeds direct into beds and do not transplant. plant in frost free areas preferably during spring, summer and autumn.

Sow the seeds in a depth of not less and more than 10 cm. Press the soil firmly after planting to help the seeds set. water and keep your beds most and not wet. Plant in a spacing of 45cm between rows and 20cm apart.

HUSTARD Florida Broadleaf

ECONOMY PACKAvailable in 5grams Unit (10 packets)
5grams Dozen (12 packets)

MUSTARD FLORIDA BROADLEAF

This vegetable seed produces a large plant with oval leaves rich in vitamins and minerals with a pungent Mustard flavour. High vitamin content. strong taste. Excellent substitute for spinach.


Maturity (days): 40 - 50 Leaf type: Curied

Colour: Dark green

Grow in full sunlight, plant seeds direct into beds and do not transplant. plant in frost free areas preferably during spring, summer and autumn.

Sow the seeds in a depth of not less and more than 10 cm. Press the soil firmly after planting to help the seeds set. water and keep your beds most and not wet. Plant in a spacing of 45cm between rows and 20cm apart.

Plants should mature in 40 to 50 days from the planting date.



ECONOMY PACKAvailable in 5grams Unit (10 packets)
5grams Dozen (12 packets)

RAPE ENGLISH GIANT

This vegetable seed produces a superb, highly productive, and easy-

to-grow rape variety. A quick growing, broadleaved palatable plant which requires a rich soil.

Foilage: Vigorous


Germination: 5 - 10 days

Maturity: 90 days sowing depth: 1 cm


Ideal conditions: Full sunlight all year round.

Grow in full sunlight, plant seeds direct into beds and do not transplant. plant in frost free areas preferably during spring, summer and autumn.

Sow the seeds in a depth of not less and more than 10 cm. Press the soil firmly after planting to help the seeds set. water and keep your beds most and not wet. Plant in a spacing of 45cm between rows and 20cm apart.



ECONOMY PACKAvailable in 5grams Unit (10 packets)
5grams Dozen (12 packets)



ECONOMY PACKAvailable in 5grams Unit (10 packets)
5grams Dozen (12 packets)

CHINESE CHIHILLI

This vegetable seed produces a striking lime green plant with cylindrical head and a distinctive flavour.

Excellent as a cooked vegetable or salad. Sowing should be made3 months before expected frost.

Germination: 7 - 10 days Maturity: 70 -75 days Sowing Depth: 1cm

Ideal comdtions: Full sun and semishade in summer and

autumn

Grow in full sunlight, plant seeds direct into beds and do not transplant. plant in frost free areas preferably during spring, summer and autumn.

Sow the seeds in a depth of not less and more than 10 cm. Press the soil firmly after planting to help the seeds set. water and keep your beds most and not wet. Plant in a spacing of 45cm between rows and 20cm apart.

Plants should mature in 70 to 75 days from the planting date.

BIRD EYE CHILLI

This vegetable seed produces vigorous plants with short-slim, pungent fruit suitable for dtying.

Germination: 15 - 18 days Maturity: 75 - 80 days Sowing depth: 1cm Type: short-slim

Fruit colour: Dark green/red

fruit wall: thin

Ideal condtions: Full sun in spring and summer.

Grow in full sunlight, plant seeds direct into beds and do not transplant. plant in frost free areas preferably during spring, summer and autumn.

Sow the seeds in a depth of not less and more than 10 cm. Press the soil firmly after planting to help the seeds set. water and keep your beds most and not wet. Plant in a spacing of 45cm between rows and 20cm apart.